


### Student Popul

## Countries Represented at Brunel (2023-24)



#### Student Applications & New Entrants (2023-24)

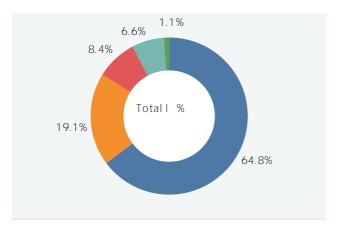
By degree type & fee s I en

Enrolment % | Offers


# Population Characteristics

#### Financial Position 2022-23

(year ending 31 July 2023)



### Undergraduate Salary Outcomes



#### About This Data

Produc c