



# Progression of BTEC students from London colleges to HE 2011-2014





#### **Progression research**

Progression of College Students in England to Higher Education (2015) BIS

Progression of Apprentices into Higher Education cohort update (2015) BIS

Progression of College Learners to Higher Education in London (2015) Linking London

Progression of College Learners to Higher Education in London (2017) Linking London





#### **Thanks to Linking London and sponsors:**

Birkbeck, University of London; Goldsmiths, University of London;

Kingston University, London







#### 120,625 Level 3 London FE and Sixth Form College students



2012-2013

2013-2014

2014-2015





# Characteristics of the London college level 3 cohorts 2011-12 to 2013-14





#### Patterns of qualification take-up in London Colleges

	2011- 2012		2012- 2013		2013- 2014		Ч
Qualification	Cohort	% of total cohort	cohort number	% of total cohort	cohort number	% of total cohort	% growth
Access to HE	4,550	11%	4,350	10%	4,015	11%	-12%
BTEC	13,685	34%	15,550	37%	14,935	40%	9

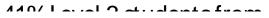


### London college students and disadvantage 2013-14 cohort (the last cohort progressing in 2014-15)

Three in four Level 3 FE students dassified as living in an area of disadvantage using Income Deprivation affecting Children Index (IDACI Q1/Q2)










of educational disadvantage

younger than White students in London FE colleges

#### **Characteristics of BTEC students in London 2013-14**





# Progression of London students to HE 2011-12 to 2013-14





## HE progression for 2011-12 cohort over three years by age group Longitudinal findings

Longitudinal progression perceptage into HF by age group...

Average

35%

45%



#### Immediate HE progression by ethnic group




#### Immediate HE progression by ethnic group





#### Progression of BTEC students from



#### HE progression by qualification



# BTEC Level 3 Diplomas

	Lev	el 3 coh	nort	Into HE (Immediate)			
Subject	2011-12	2012-13	2013-14				

# Into HE (Immediate) Level 3 cohort Subject 2012-13 2011-12 2013-14 BTEC Level 3 Extended Diplomas


Progression by FE qualification to HEIs in different tariff groups

#### Top 20 universities entered by London college BTEC students

-	Into HE (Immodiato)					
		Into HE (Immediate)				
HEInstitution						
Middlesex University						
University of Westminster						
University of East London						
London South Bank University						
Kingston University						
University of Greenwich						
University of Hertfordshire						
London Metropolitan University						
University of Bedfordshire						
University of West London						
Brunel University London						
University of the Arts, London						
Oty University						
Coventry University						
Roehampton University						
University of Portsmouth						
University of Kent						

#### Top Colleges entered by London college BTEC students

	Into HE (Immediate)					
FE provider of HE						
Barking and Dagenham College						
Kingston College						
Havering College of Further and Higher Education						
Croydon College						
Uxbridge College						
Waltham Forest College						
South Thames College						
The College of North West London						



# Achievement of BTEC students from London colleges in HE



Achievement rates by FE Programme

Entrants to 3 year FT Degree Programme in 2012-2013	Access to HE	Ext. Diploma BTEConly	GCE A Level	Other Vocational	All entrants
Had 3 years of study or less of study:		67%			
*and stayed on FT programme		92%			
* and achieved a Degree		68%			
* or achieved a lower award (OUG)		11%			
* and did not achieve an award in the three-year period		21%			

\* 2

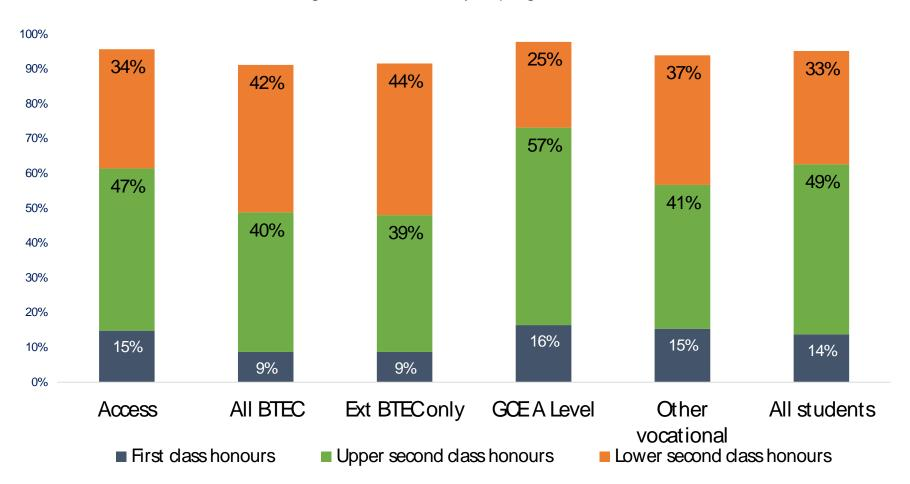


Degree classification of London college students entering degree programmes in 2012-2013



# Degree classification of London college students entering degree programmes in 2012-2013

#### Degree Classification by FE programme





#### Final thought

#### Final t





Contact: Hugh Joslin h.d.joslin@gmail.com

